MS86L Series D86mm LED Steady / Flashing Signal Lights



MS86L series LED Dome indicator light .The dome shape provides increased visibility and the LEDs provide years of maintenance-free operation.

◆ Dome head type

- Ultra bright LED
- Wide light distribution with prism-cut dome-shaped lens
- Outstanding visibility at distance
- Selectable Steady or Flashing Modes for LED lights
- Red, Yellow, Green, Blue and Clear lens available
- IP65 rated

Low head type



Ordering Information



1. Light Style

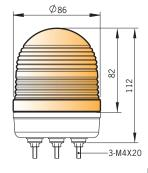
F	LED Steady + Flashing
В	LED Steady + Flashing + Buzze

2. Power Supply

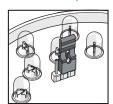
02	24VAC/DC
FF	90 240VAC

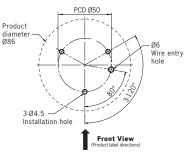
3. Lens Colors			
	R	Red	
	Υ	Yellow	
	G	Green	
	В	Blue	
	С	Clear	
4. Lens cap Style			
		Dome type lens cap	
	F	Low head type lens cap	

Dimensions (unit: mm)



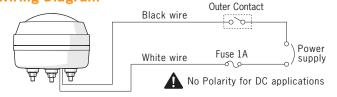






▲ Stud Mount hole layout

Wiring Diagram



Specifications

	-	
	Operation/Function	Steady , Flashing , Buzzer
	Power Supply	24VAC/DC , 90 ~ 240VAC (50/60 Hz)
	Buzzer Sound Level	Approx. 80±5dB (at 1M)
	Lens Colors	Red, Yellow, Green, Blue & Clear
	Lens Diameter	86 mm Q
	Flash Rate	80 times/minute ±10%
	Vibration	0.75mm at 10~55Hz
	Ambient Temperature	-20 to 40°C
	Storage Temperature	-20 to 70°C
	Ambient Humidity	45~85% RH
	Degree of Protection	IP65
	Approvals	UL , RoHS
	Recommended Wire Size	UL2464 , 22AWGx2C
	Weight	Approx. 150g

Current consumption (Maximum current consumption when LED is lit.)

Power Spec	24V	90 ~ 240VAC	Buzzer
Red LED Yellow LED	330mA		
Green LED Blue LED White LED	460mA	30~50mA	30mA

^{*} Outside dimension and performance of the product are subject to change without notice to improve the product.

Optional Orders

1. Mounting Pole



2. Wall Mount Brackets



See Page 56 ~ 58

